

October 5, 2022

BSE Limited

P. J. Towers, 25th Floor, Dalal Street, Mumbai - 400001. Scrip Code: **532368**

Dear Madam / Sir,

Sub: Investor Presentation

Please find enclosed the Investor Presentation on Q1 results FY 2022-2023.

This is for your information only.

Thanking you, Yours faithfully,

For BRIGHTCOM GROUP LIMITED

Authorized Signatory

National Stock Exchange of India Limited

Exchange Plaza, Bandra Kurla Complex, Bandra (E), Mumbai - 400051.

Symbol: BCG





EMAIL: IR@BRIGHTCOMGROUP.COM WEB: WWW.BRIGHTCOMGROUP.COM CIN: L64203TG1999PLC030996



Q1 FY 2022-2023

Results & Investor Presentation



INTERNET AND TECH PLATFORMS FOR THE NEXT GENERATION!

DISCLAIMER



This presentation and the accompanying slides (the "Presentation"), which have been prepared by Brightcom Group Ltd. (the "Company"), have been prepared solely for information purposes and do not constitute any offer, recommendation or invitation to purchase or subscribe for any securities, and shall not form the basis or be relied on in connection with any contract or binding commitment whatsoever. No offering of securities of the Company will be made except by means of a statutory offering document containing detailed information about the Company.

This Presentation has been prepared by the Company based on information and data which the Company considers reliable, but the Company makes no representation or warranty, express or implied, whatsoever, and no reliance shall be placed on the truth, accuracy, completeness, fairness and reasonableness of the contents of this Presentation. This Presentation may not be all inclusive and may not contain all of the information that you may consider material. Any liability in respect of the contents of, or any omission from, this Presentation is expressly excluded.

This presentation contains certain forward looking statements concerning the Company's future business prospects and business profitability, which are subject to a number of risks and uncertainties and the actual results could materially differ from those in such forward looking statements. The risks and uncertainties relating to these statements include, but are not limited to, risks and uncertainties regarding fluctuations in earnings, our ability to manage growth, competition (both domestic and international), economic growth in India and abroad, ability to attract and retain highly skilled professionals, time and cost overruns on contracts, our ability to manage our international operations, government policies and actions regulations, interest and other fiscal costs generally prevailing in the economy. The Company does not undertake to make any announcement in case any of these forward looking statements become materially incorrect in future or update any forward looking statements made from time to time by or on behalf of the Company.

COMPANY OVERVIEW



Publisher strength has grown to over 50,000 publishers, nearly five times in the past two years.

locations worldwide.

Comprehensive AdTech online marketing services through a global network of 25 office

The company has a team of 493 professionals located across the globe, capable of performing & delivering amazing results, with an ability to add more clients & tackle large projects

> Over 90 billion impressions per month, serving direct marketers, brand advertisers, & marketing agencies across the globe.

BRIGHTCOM TIMELINE





In 1998, the founders, Suresh Reddy and Vijay Kancharla, formed USA Greetings in USA and renamed it Ybrant Technologies in 2000.

In 2004 changed name To Ybrant Digital and started offering tools and services to digital Ad networks.

Raised \$ 20 million from Sansar Capital. Acquired AdDynamix in US for \$ 10 million in 2007.







Acquired email marketing platform, VoloMP in 2007.





In 2010 raised \$ 28 million from Oak India, Batterymarch and Everest Capital. Acquired LYCOS from Daum Communications.

In 2009 raised \$ 22 million from **Everest Capital. Acquired Dream** ad based in Argentina. Acquired Max Interactive based in Australia.



In 2008 acquired Online Media Solutions in Israel for \$ 13 million giving a foothold in European digital markets.

BRIGHTCOM TIMELINE



In 2011 Ybrant Digital and LGS Global proposed to merge. Acquire stake in Web 3.0. Facebook chooses Ybrant Digital as an official marketing partner.

In 2014 changed name to
Lycos Internet Limited.
Agrees to acquire minority
stake in Jobookit Holdings Ltd.
Lycos TV adds Cool New
Content to its Entertainment
Channel.

LYCOS Gets Listed on the National Stock Exchange of India. Announces Lycos Life Division in 2015.



Recognized as the "Biggest Value Gainer" across India by Burgundy Private Hurun India 500 List, 2021. Included in MSCI (Morgan Stanley Capital International) Included in S&P BSE 500 Ranked # 235 in NSE 500 Looking to acquire a high margin audio advertising company in the USA.

Featured among Fortune India 500 for the year 2019 Expanded offerings in Artificial Intelligence and Machine Learning.

Lycos Internet Limited renamed to Brightcom Group Limited in 2018.

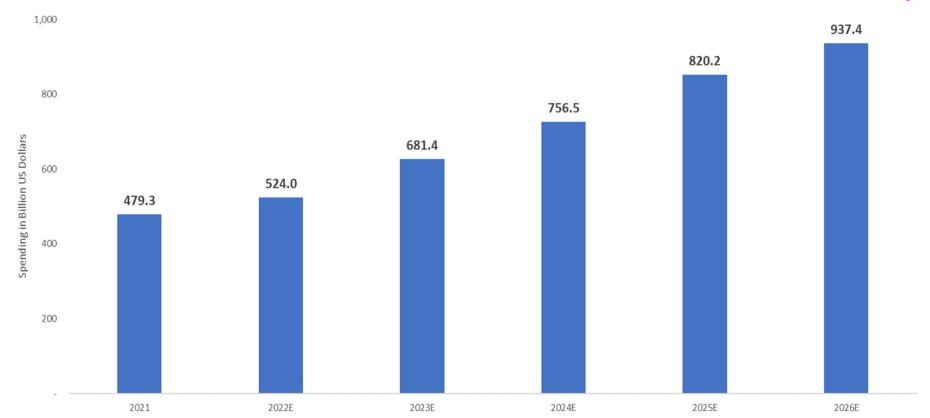
In 2016 Lycos Life Fitness hand launched, Ranked #4 in Video Seller Trust Index. Chosen as Top Alternative Ad Network in MonetizeMore's 2016 roundup. Compass platform nominated as finalist for Best Ad Tech Tool at Cynopsis Model D Awards 2016. LYCOS Life band features in '10 best fitness bands in India - 2016'.



In 2017, Brightcom
Programmatic Platform
listed as #1 in the world by
Pixelate's Video Trust
Index (International).
Launched Israeli Ad-Tech
Map Ranked #345 in
Business World Real 500
List.

Global Digital Adspend (2021-26)





A trillion dollar industry shortly!

Management Team





Suresh Reddy, Chairman & CEO

An entrepreneur with a commitment to building high value businesses. Responsible for the overall growth of the business. M. S. in Engineering from the Iowa State University and a B. Tech. in Mechanical Engineering from the Indian Institute of Technology, Kharagpur, India.



Vijay Kancharla, Chief Innovation Officer

He is responsible for the company's worldwide technology enhancements and innovations. M. S. in Computer Science from the University of Louisville and a B. Tech. from the Jawaharlal Nehru Technological University, Hyderabad, India.



Brad Cohen, Chief Strategy Officer

He is responsible for defining and driving the strategic initiatives at Brightcom Group. He has founded and managed more than ten successful ventures and has a deep understanding of the global Internet marketplace. Brad received a BA from the University of Missouri in Marketing & Political Science.

Management Team





Peshwa Acharya, President, Group Strategy

He is responsible for the Corporate Strategy & Communications. An industry veteran, He has a vast experience of around 29 years across FMCG, Retail, Telecom, E-Commerce, Hospitality and Education domains. An alumnus of IIT Kharagpur and IIM Calcutta.



Satish Cheeti, President, Brightcom Audio

He Leads the Digital Audio
Business. The co-founder &
COO of the data sciences and
ML division of Cyient Limited.
At Price water house Coopershe was advising various
Fortune 50 companies' CEOson strategy & operations
Satish holds MBA &
Engineering degree from the
University of Michigan &
Texas A&M University



Narayana Raju, Chief Financial Officer

Raju is the Chief Financial
Officer and specializes in
corporate and transaction
structuring, including building
new revenue lines, due
diligence, and building robust
accounting and finance
systems. He is a Grad. CWA,
from ICWAI and Chartered
Accountant (Final Group II)
from ICAI, did his Bachelor of
Commerce from Osmania
University.



Shreedhar Reddy, GM, India Operations

Shreedhar is a seasoned senior-level technology veteran. He was the key person to initiate many successful technology platforms for Brightcom – Pangea, One-Tag (now Compass), Zentyl, Flatmonk, amongst others. Shreedhar holds an MSc in Computer Science from the Manipal University.

Our Distinguished Clients



Serving some biggest brands worldwide:





































We works with over 200 Ad agencies across the globe.

Some of the leading agencies include:

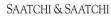














We deliver the digital campaigns through more than 50,000 publishers and following major channels of traffic:















Our Global Footprint





Our Subsidiaries



Online Media Solutions Limited (Oridian)

Herzlia, Israel.

Dream ad S.A , Argentina

Buenos Aires, Argentina.

Dream ad S.A, Chile

Providencia Santiago de Chile, Chile.

Dream ad S.A, Uruguay

Montevideo, Uruguay CP. 11300.

Dream ad S.A, Panama

Panama city, Panama

Ybrant Digital (Brasil) Limited

Singapore.

Ybrant Media Acquisition Inc.

Delaware, 19801, USA.

LIL Projects Private Limited

Nanakramguda, Gachibowli, Hyderabad, Telangana, India - 500032.

Max Interactive Pty Ltd.

NSW 2010, Australia.

International Expressions Inc. (VoloMP)

Delaware 19801, USA.

LGS Global FZE

Ras Al Khaimah, UAE.

Dyomo Corporation

Sussex, USA.

Ybrant Digital Servicos De Publicidade LTDA

Sao Paulo, SP.

Frontier Data Management Inc (MediosOne)

Delaware 19801, USA.

Get Media Mexico S.A. DE CV

Morales, Mexico D.F.

YReach Media Private Limited

Nanakramguda, Gachibowli, Hyderabad, Telangana, India - 500032.

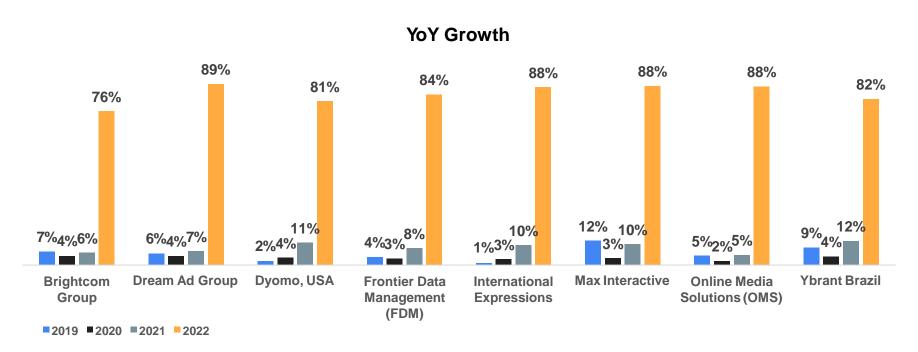
Subsidiary-wise Services Offered



SUBSIDIARY	BRANDS	PRODUCTS USED BY SUBSIDIARY		
Online Media Solutions	Oridian	Onetag, Pangea, Brightcom		
Dyomo				
DreamAD	DreamAD	Onetag, Pangea		
International Expressions, Inc.		VoloMP		
Frontier Data Management	MediosOne	Onetag, Pangea, COREG, ProxyToo		
Max Interactive Pty Ltd.	Max Interactive	Onetag, Pangea		
Ybrant Brazil		Onetag, Pangea		

Robust Growth - YOY (%)





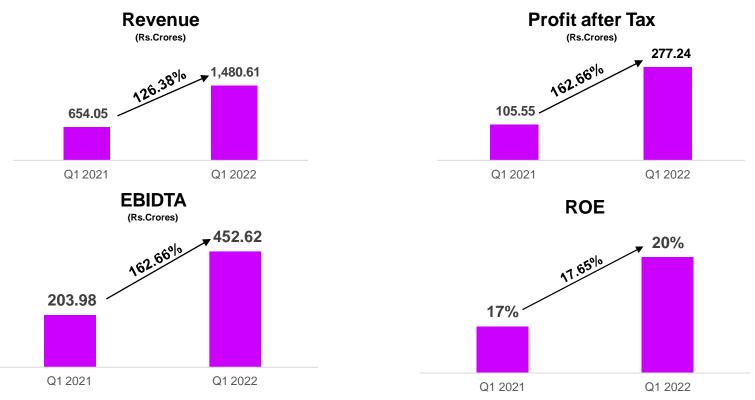
Robust and sustainable growth

Growth in FY 2022 was seen across the product lines

Key highlights- financial



YoY Comparison

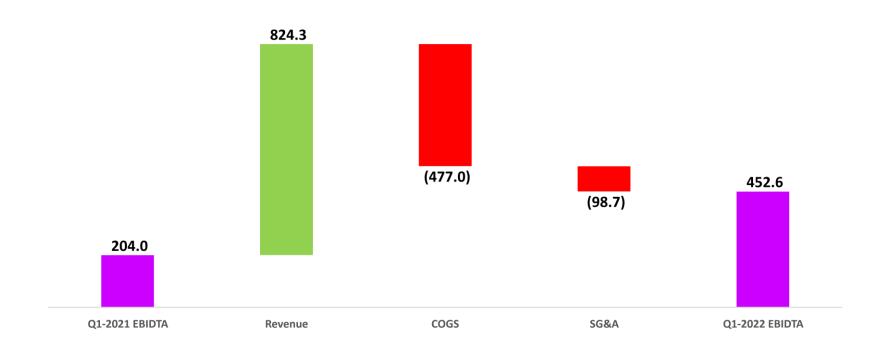


Note: We have added an additional Free Cash Flow of Rs.205 crores during the quarter ending June 30, 2022. With this, the total Free Cash Flow as on June 30, 2022, stands at Rs.492 Crores

EBIDTA Bridge 2021-22



First Quarter Results (Rs. Crores)



Yearly Comparison

(10)

First Quarter Results (Rs. Crores)



- 1. The first Quarter results have been continuously growing for the past 5 years
- 2. BCG has achieved a CAGR of 28.4%

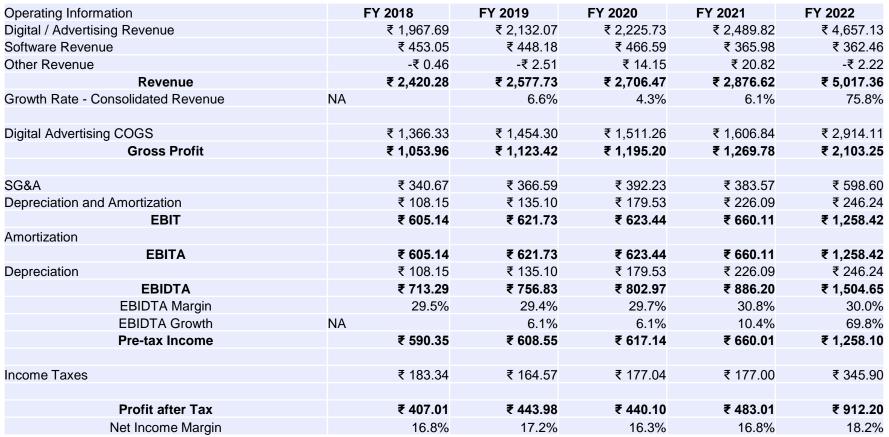
Competitor Analysis



Organization Name	Country	Digital Media	Internet and Social	Video Ads	Media and Entertainment	Mobile	Advanced Marketing Platform & Software Development	Al and Data Analytics	Email Marketing	E-Commerce
Brightcom Group	India, USA, Europe, LATAM, APAC	✓	✓	√	√	✓	✓	✓	✓	✓
Criteo	France	х	✓	х	Х	X	1	Х	Х	✓
Dataxu	USA	✓	х	х	Х	X	1	✓	Х	X
DSNR	Israel	X	✓	✓	✓	X	✓	X	Х	X
Google Ad Exchange	USA	✓	х	х	Х	X	✓	✓	Х	X
Index Exchange	Canada	✓	X	Х	X	X	✓	X	X	X
Invite Media	USA	X	X	Х	✓	X	✓	X	X	X
JW Player	USA	X	Х	✓	✓	X	✓	X	X	X
Matomy	Israel	✓	✓	✓	X	✓	✓	X	X	X
MediaMath	USA	✓	✓	Х	X	X	✓	X	X	X
Millenial Media	USA	X	✓	Х	X	✓	✓	X	X	X
Oath Ad Platforms (Verizon group)	USA	X	✓	Х	X	Х	✓	X	X	X
OpenX	USA	X	✓	х	Х	Х	✓	X	X	X
Outbrain	USA	✓	✓	Х	✓	X	X	X	X	X
Pocket Math	USA	X	Х	Х	X	✓	✓	X	X	X
Pubmatic	USA	Х	✓	х	X	Х	✓	X	X	X
RevContent	USA	Х	✓	х	✓	Х	✓	X	X	X
Rubicon	USA	X	Х	Х	X	X	✓	✓	X	X
Sizmek	USA	✓	Х	х	X	Х	✓	X	X	X
Smaato	USA	Х	Х	х	✓	✓	✓	X	X	X
SpotX	USA	Х	✓	✓	✓	Х	✓	X	X	X
Taboola	USA	X	Х	✓	✓	Х	✓	X	X	X
The Trade Desk	USA	✓	✓	✓	X	Х	X	X	X	X
TubeMogul	USA	X	X	✓	✓	X	✓	✓	X	X

Annual Income Statements (FY 2018 - FY 2022)

(Amounts in Rs. Crores, Years ended March 31)





Annual Balance Sheets (FY 2018 - FY 2022)

(Amounts in Rs. Crores, Years ended March 31)



ASSETS	FY 2018	FY 2019	FY 2020	FY 2021	FY 2022
Cash	₹ 89.41	₹ 102.63	₹ 119.00	₹ 126.52	₹ 744.99
Accounts Receivable	₹ 875.13	₹ 889.78	₹ 974.71	₹ 1,119.13	₹ 1,881.38
Short-term Loans and Advances	₹ 595.69	₹ 683.60	₹ 652.60	₹ 728.96	₹ 1,423.99
Other Current Assets	₹ 550.90	₹ 541.00	₹ 157.73	₹ 171.07	₹ 175.17
Total Current Assets	₹ 2,111.13	₹ 2,217.02	₹ 1,904.04	₹ 2,145.68	₹ 4,225.52
Property, Plant and Equipment	₹ 23.80	₹ 24.31	₹ 22.27	₹ 19.23	₹ 36.61
Intangible Assets (including Goodwill)	₹ 518.27	₹ 499.85	₹ 672.72	₹ 699.66	₹ 813.12
Capital Work-in Progress	₹ 124.99	₹ 147.78	₹ 135.78	₹ 175.31	₹ 81.96
Intangible Assets under development	₹ 176.31	₹ 136.83	₹ 131.89	₹ 146.57	₹ 97.38
Non-Current Investments	₹ 106.71	₹ 225.68	₹ 251.37	₹ 355.85	₹ 535.90
Long-term Loans and Advances	₹ 155.19	₹ 165.13	₹ 100.07	₹ 97.56	₹ 100.53
Deferred & Non-Current Tax Assets	₹ 5.01	₹ 4.13	₹ 20.43	₹ 18.70	₹ 1.85
Other Non-current Assets	₹ 41.17	₹ 43.57	₹ 31.43	₹ 32.22	₹ 47.60
Total Non-Current Assets	₹ 1,151.45	₹ 1,247.28	₹ 1,365.96	₹ 1,545.10	₹ 1,714.94
Total Assets	₹ 3,262.58	₹ 3,464.30	₹ 3,270.00	₹ 3,690.78	₹ 5,940.46
LIABILITIES					
Accounts Payable	₹ 77.21	₹ 84.41	₹ 101.54	₹ 116.56	₹ 178.11
Short-term Provisions	₹ 75.34	₹ 71.54	₹ 56.43	₹ 72.65	₹ 170.23
Borrowings	₹ 68.31	₹ 67.02	₹ 36.02	₹ 0.00	₹ 0.00
Other Current Liabilities	₹ 205.08	₹ 225.67	₹ 236.66	₹ 229.50	₹ 283.73
Total Current Liabilities	₹ 425.94	₹ 448.64	₹ 430.65	₹ 418.71	₹ 632.07
Long-term Provisions	₹ 8.53	₹ 8.98	₹ 9.98	₹ 9.74	₹ 10.54
Deferred Tax Liabilities	₹ 2.91	₹ 2.93	₹ 2.91	₹ 2.71	₹ 3.36
Other Long-term Liabilities	₹ 0.00	₹ 0.00	₹ 0.00	₹ 0.00	₹ 0.00
Total Liabilities	₹ 437.37	₹ 460.55	₹ 443.54	₹ 431.17	₹ 645.97
Stockholders Equity	₹ 2,825.21	₹ 3,003.76	₹ 2,826.46	₹ 3,259.61	₹ 5,294.49
Total Liabilities and Stockholders Equity	₹ 3,262.58	₹ 3,464.30	₹ 3,270.00	₹ 3,690.78	₹ 5,940.46

Key highlights- business



- On the demand side, this quarter, your company has added:
 - o 6 new Ad agencies
 - 14 new direct advertisers
 - o 12 new newspaper relationships for your local news platform 'Blocal' exchange.
- Around 650 odd large publishers
- Approximately 50,000 odd long tail publishers
- Around 600 direct advertisers, 250 Global agency relationships
- The new Berlin office is getting well into the rhythm of the overall organization's working and core principles
- Blocal Exchange and Brightcom Video player have started contributing significantly to the overall business growth

Key highlights- business



Local Updates

- Participated in the ATS London 2022 (June 14-15) event (Digital, Marketing, Publishers Collaborative Global event) to build on partnership initiatives. The event was on 14-15 June.
- Participated at the "d3con Advertisers day" event in Hamburg
- Also took part the "AdMonsters OPS" event in NYC in June, this year
- In May, Brightcom attended the "Advertising Week Europe Creative Capital" event

Segment wise growth



- During this quarter, we have achieved a turnover of Rs.1,386.30 crores from our Digital marketing segment. This amounts to about a 144.90% jump year over year.
- For the Software Development segment, the turnover is Rs.94.30 crores amounting to a year-on-year increase of 7.20%
- For the digital marketing division, the current days outstanding is 129 days compared to 133 days as of March 31,
 2022
- The number of days outstanding in the Software division is 181 days compared to 183 days as of March 31, 2022

Institutional Investors



- 1. VANGUARD EMERGING MARKETS STOCK INDEX FUND, A SERIES OF VANGUARD INTERNATIONAL EQUITY INDEX FUNDS
- 2. VANGUARD TOTAL INTERNATIONAL STOCK INDEX FUND
- 3. VANGUARD FIDUCIARY TRUST COMPANY INSTITUTIONAL TOTAL INTERNATIONAL STOCK MARKET INDEX TRUST II
- 4. GOVERNMENT PENSION FUND GLOBAL
- ISHARES CORE EMERGING MARKETS MAURITIUS CO
- 6. VANGUARD FTSE ALL-WORLD EX-US SMALL-CAP INDEXFUND
- 7. EMERGING MARKETS SMALL CAPITALIZATION EQUITY INDEX NON-LENDABLE FUND
- 8. ISHARES CORE MSCI EM IMI UCITS ETF
- 9. ISHARES CORE MSCI EMERGING MARKETS ETF
- ACCURATE MARK INVEST PVT LTD
- WISDOMTREE INDIA INVESTMENT PORTFOLIO, INC.
- CALIFORNIA PUBLIC EMPLOYEES' RETIREMENT SYSTEM
- STATE STREET GLOBAL SMALL CAP EQUITY EX-U.S. INDEX NON-LENDING SERIES FUND
- 14. COLLEGE RETIREMENT EQUITIES FUND STOCK ACCOUNT
- 15. EMERGING MARKETS SMALL CAPITALIZATION EQUITY INDEX FUND
- INTEGRATED CORE STRATEGIES ASIA PTE LTD
- 17. STATE STREET EMERGING MARKETS SMALL CAP ACTIVE NON-LENDING QIB COMMON TRUST FUND
- 18. TIAA-CREF QUANT INTERNATIONAL SMALL-CAP EQUITY FUND
- 19. NORTHERN TRUST COLLECTIVE EMERGING MARKETS SMALL CAP INDEX FUND- NON LENDING
- 20. KOTAK MAHINDRA TRUSTEESHIP SERVICES LIMITED
- 21. SPDR PORTFOLIO EMERGING MARKETS ETF
- 22. ISHARES INDIA SC MAURITIUS COMPANY
- 23. EMOO THE EMERGING MARKETS INTERNET & ECOMMERCE ETF
- 24. UNIVERSAL-INVESTMENT-GESELLSCHAFT MBH ON BEHALF OF BAYVK A3-FONDS
- 25. VANGUARD FIDUCIARY TRUST COMPANY INSTITUTIONAL TOTAL INTERNATIONAL STOCK MARKET INDEX TRUST
- DIMENSIONAL EMERGING MARKETS CORE EQUITY 2 ETF OF DIMENSIONAL ETF TRUST
- 27. SPDR S&P EMERGING MARKETS SMALL CAP ETF
- 28. ST. JAMES'S PLACE BALANCED MANAGED UNIT TRUST MANAGED BY GRANTHAM, MAYO, VAN OTTERLOO & CO. LLC
- 29. EMERGING MARKETS CORE EQUITY PORTFOLIO (THE PORTFOLIO) OF DFA INVESTMENT DIMENSIONS GROUP INC. (DFAIDG)

- 30. NIPPON LIFE INDIA TRUSTEE LTD-A/C NIPPON INDIA NIFTY SMALL CAP 250 INDEX FUND
- 31. GMO IMPLEMENTATION FUND A SERIES OF GMO TRUST
- 32. VANGUARD TOTAL WORLD STOCK INDEX FUND
- 33. ISHARES MSCI INDIA SMALL-CAP ETF
- 34. VINCENT JOY VAZ
- 35. MOTILAL OSWAL NIFTY SMALLCAP 250 INDEX FUND
- 36. PUBLIC EMPLOYEES RETIREMENT ASSOCIATION OF COLORADO
- 37. SOCIETE GENERALE ODI
- 38. FIDELITY SALEM STREET TRUST FIDELITY TOTAL INTERNATIONAL INDEX FUND
- 39. ISHARES MSCI EMERGING MARKETS SMALL-CAP ETF
- 40. ARTICO SICAV ARTICO SUSTAINABLE EMERGING MARKETS
- 41. STATE STREET MSCI EMERGING MARKETS SMALL CAP INDEX SECURITIES LENDING FUND
- 42. ISHARES MSCI EM SMALL CAP UCITS ETF
- 43. EMQQ EMERGING MARKETS INTERNET & ECOMMERCE UCITS ETF
- 44. CITY OF NEW YORK GROUP TRUST
- 45. AMERICAN CENTURY ETF TRUST-AVANTIS EMERGING MARKETS EQUITY ETF
- SPDR S AND P EMERGING ASIA PACIFIC ETF
- 47. PUBLIC EMPLOYEES RETIREMENT SYSTEM OF OHIO
- 48. NBIMC LOW VOLATILITY EMERGING MARKETS EQUITY FUND
- 49. STATE STREET GLOBAL ALL CAP EQUITY EX-US INDEX PORTFOLIO
- 50. STATE STREET MSCI EMERGING MARKETS SMALL CAP INDEX NON-LENDING COMMON TRUST FUND
- 51. EMERGING MARKETS SMALL CAPITALIZATION EQUITY INDEX FUND B
- 52. STICHTING DEPOSITARY APG EMERGING MARKETS EQUITY POOL
- 53. THE REGENTS OF THE UNIVERSITY OF CALIFORNIA STATE STREET GLOBAL ADVISORS
- 54. CLIVIA INVESTMENTS LIMITED
- INTERNATIONAL MONETARY FUND
- 56. VANGUARD ESG INTERNATIONAL STOCK ETF
- 57. GMO BENCHMARK FREE FUND, A SERIES OF GMO TRUST
- 58. EMPLOYEES RETIREMENT SYSTEM OF TEXAS SELF MANAGED PORTFOLIO

Institutional Investors



- 59. State Street Global Advisors Luxembourg Sicav State Street Emerging Markets Small Cap esg screened equity fund
- DEVASAN INVESTMENTS PVT LTD
- 6]. EMERGING MARKETS SUSTAINABILITY CORE 1 PORTFOLIO
- 62. DIMENSIONAL EMERGING MARKETS VALUE ETF OF DIMENSIONAL ETF TRUST
- AMERICAN CENTURY ETF TRUST AVANTIS EMERGING MARKETS EQUITY FUND
- 64. ACADIAN EMERGING MARKETS EQUITY UCITS
- 65. FMOO THE NEXT FRONTIER INTERNET & ECOMMERCE ETF.
- RUSSELL INVESTMENT COMPANY PLC ACADIAN EMERGING MARKETS EQUITY UCITS II
- 67. SSGA SPDR ETFS EUROPE I PUBLIC LIMITED COMPANY SPDR MSCI EMERGING MARKETS SMALL CAP UCITS ETF
- 68. ICICI PRUDENTIAL SMALLCAP INDEX FUND
- VANGUARD INVESTMENT SERIES PLC VANGUARD ESG EMERGING MARKETS ALL CAP EQUITY INDEX FUND
- MERCER QIF FUND PLC-MERCER INVESTMENT FUND I
- EMERGING MARKETS TARGETED VALUE PORTFOLIO
- 72. QSUPER MANAGED BY STATE STREET GLOBAL ADVISORS, AUSTRALIA LIMITED SUQP
- 73. THE EMERGING MARKETS SMALL CAP SERIES OF THE DFA INVESTMENT TRUST COMPANY
- 74. STATE STREET MSCI ACWI EX USA IMI SCREENED NON-LENDING COMMON TRUST FUND
- 75. SPDR PORTFOLIO MSCI GLOBAL STOCK MARKET ETF
- 76. INDIA INTERNET & ECOMMERCE ETF
- 77. EMERGING MARKETS TARGETED VALUE FUND OF THE DIMENSIONAL FUNDS II PUBLIC LIMITED COMPANY
- GMO GLOBAL REAL RETURN (UCITS) FUND, A SUB-FUND OF GMO FUNDS PLC
- 79. NORTHERN TRUST COLLECTIVE EMERGING MARKETS EX CHINA INVESTABLE MARKET INDEX FUND NON-LENDING
- 80. AMERICAN CENTURY ETF TRUST-AVANTIS EMERGING MARKETS VALUE ETF
- 81. COPTHALL MAURITIUS INVESTMENT LIMITED ODI ACCOUNT
- 82. EMERGING MARKETS EX CHINA CORE EQUITY PORTFOLIO OF DFA INVESTMENT DIMENSIONS GROUP INC.
- 83. WORLD EX U.S. TARGETED VALUE PORTFOLIO OF DFA INVESTMENT DIMENSIONS GROUP INC.
- 84. ETERNA PROPERTIES AND INVESTMENTS PRIVATE LIMITED
- 85. DIMENSIONAL FUNDS PLC MULTI-FACTOR EQUITY FUND
- 86. VANGUARD INVESTMENTS FUNDS ICVC-VANGUARD FTSE GLOBAL ALL CAP INDEX FUND
- 87 MOTILAL OSWAL NIFTY 500 FUND

- 88. MORGAN STANLEY ASIA (SINGAPORE) PTE. ODI
- 89. BOFA SECURITIES EUROPE SA ODI
- 90. ALASKA PERMANENT FUND
- 91. WORLD ALLOCATION 60/40 FUND OF DIMENSIONAL FUNDS PLC
- 92. SSGA SPDR ETFS EUROPE I PUBLIC LIMITED COMPANY SPDR MSCI ACWI IMI UCITS ETF
- 93. SHAASTA INVESTMENTS AND INITIATIVES PRIVATE LIMITED
- 94. ISHARES EMERGING MARKETS IMI EQUITY INDEX FUND
- 95. QIC LISTED EQUITIES FUND
- 96. GMO GLOBAL EQUITY ALLOCATION INVESTMENT FUND, A SUB-FUND OF GMO FUNDS PLC
- 97. DELA DEPOSITARY & ASSET MANAGEMENT B.V. AS RESPONSIBLE ENTITY TO DELA EQUITY FUND 5
- 98. NORTHERN TRUST COMMON ALL COUNTRY WORLD EX-US INVESTABLE MARKET INDEX FUND-NON LENDING
- 99. JUPITER ALTERNATIVE INVESTMENT FUND I.
- 100. EMERGING MARKETS CORE EQUITY FUND OF DIMENSIONAL FUNDS ICVC
- 101. PUBLIC EMPLOYEES RETIREMENT ASSOCIATION OF NEW MEXICO
- 102. TRUSTHOUSE SECURITIES PRIVATE LIMITED
- 103. AMERICAN CENTURY ETF TRUST-AVANTIS RESPONSIBLE EMERGING MARKETS EQUITY ETF
- 104. JOHN HANCOCK FUNDS II EMERGING MARKETS FUND
- 105. ICICI PRUDENTIAL S&P BSE 500 ETF
- 106. SPARTAN GROUP TRUST FOR EMPLOYEE BENEFIT PLANS SPARTAN TOTAL INTERNATIONAL INDEX POOL
- 107. AEGIS INVESTMENT FUND PCC
- 108. WORLD EX U.S. CORE EQUITY PORTFOLIO OF DFA INVESTMENT DIMENSIONS GROUP INC.
- 109. SILOAM MANUEL TRUST
- 110. UBS PRINCIPAL CAPITAL ASIA LTD
- AMITKUMAR SHRIRANG FUNDE
- 112. LGOF GLOBAL OPPORTUNITIES LIMITED
- 113. NAVIGATOR EMERGING MARKET FUND
- 114. CALYPSO GLOBAL INVESTMENT FUND
- 115. CITRUS GLOBAL ARBITRAGE FUND

